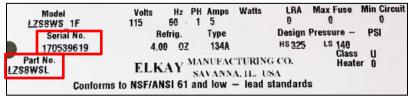


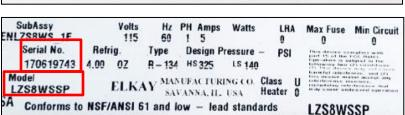


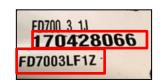
Serial Number/ Model Information on Elkay and Halsey Taylor Water Coolers & Bottle Fillers

What will my serial number and model information look like?

Your unit should have at least one of the tag versions shown below including the serial and model information. Please locate the information shown outlined in red for the type of tag on your unit







Serial numbers are 9 digits such as 170428066 or 170619743.

Part /Model numbers can be identified by matching your tag style with the outlined examples such as LZS8WSSP, LZS8WSL or FD7003LF1Z.

Where do I find this information on my unit?

The data tag location varies by product style. Please refer to the guidelines below and on the following page for tag locations by product style.

Data tags located at underneath shroud



Elkay Water Coolers
FZ* & LZ*

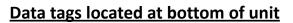


<u>Halsey Taylor Water Coolers</u> HTVZ*



Important to note that many of these combo units have a separate serial number on the side of the bottle filler. This is <u>not</u> the correct serial number to check for repair disposition.

Use the serial number found below the shroud as indicated by the red arrow.





Elkay EMABF* & LMABF* Halsey Taylor HAC*



Elkay LVRC* & VRC* Halsey Taylor HVR*

> Elkay LVRCHD* & VRCHD* Halsey Taylor HVR*HD







Halsey Taylor WC*



Elkay ESWA*



Halsey Taylor HBW*



EMABF*WS* & LMABF*WS* Halsey Taylor HTHB-HAC*



Elkay (L)VRCGRN*WS*

> **Halsey Taylor** HTHB-HVRGRN*



Elkay (L)VRC*WS*

Halsey Taylor HTHB-HVR*

Found inside unit on side panel wall – visible from underside of unit



Elkay EW(TL)A* & LW(TL)A* EWCA* & LWCE*



Elkay HEW* Halsey Taylor SW* & WM*

Found on right side of unit – top rear location near basin



Elkay EF(H)A* & LFAE* EFOA*

FD* & LFDE*

FFY*



Found on inside of unit on baseplate

